BRAND BOOK



Brand Guidelines

Our visual identity, do's and don'ts and best practices

MDEC Brand Guidelines

Logo Clear Space and Minimum Size	05
Logo Grid	06
Logo Variations	07
How to Apply	80
Incorrect Usage	09
Appearing With Other Brands / Partners' Logo	10
Brand Colours	11
Brand Typography	12

Malaysia Digital Brand Guidelines

Logo Clear Space and Minimum Size	15
Logo and Programme Name Lockup	16
Logo Variations	17
How to Apply	18
Incorrect Usage	19
Appearing With Other Brands / Partners' Logo	20
Brand Colours	21
Brand Typography	22
Recommended Logo Placement for	24
Malaysia Digital Company	

Disclaimer: The information contained in these Guidelines is to provide details, explanations and/or clarifications on the subject matter specified in the Guidelines. You are advised to refer to the specific legislations, where applicable. MDEC does not accept responsibility for any action or decision made in reliance of these Guidelines or any liability incurred or loss suffered as a consequence of relying on these Guidelines. These Guidelines are not intended to address all possible matters, including investment or tax, nor does it address all issues that may arise, and you are advised to conduct your own due diligence and/or seek professional advice in respect of these issues. MDEC reserves its right to amend or update these Guidelines from time to time.

Brand Guidelines

LOGO CLEAR SPACE AND MINIMUM SIZE

The clear space around the logo is an integral part of its design, and ensures the logo can be seen clearly, uncluttered by other logos, symbols, artwork, or text.

This is measured by the half height of the 'M'. These clear margins denote the minimum clear space that should surround the logo and must be followed whenever possible.

Minimum size refers to the smallest logo size allowed. The minimum sizes for print and digital reproduction are shown on the right. Do not reproduce the brand signature any smaller than the sizes shown to maintain legibility.

Clear Space




Minimum Size



LOGO GRID

The MDEC logo employs a grid system composed of perpendicular and slanting lines. A 75° tilt propels the block letters forward, creating an effect of constant motion.



MDEC BRAND GUIDELINES

LOGO VARIATIONS

The colour configurations on the right are the variations in which the MDEC logo can appear in. However, the logo should always appear in full primary corporate colours whenever possible as it presents the logo in its most accurate and intended form. This applies to online, on-screen, out-of-home, print, brochure and livery.

The black and white version of the logo should be considered as a 'limited use' option and should only be applied when colour printing is unavailable or to ensure logo visibility.

Full Colour Version



Reverse White Version



Reverse Black Version



MDEC BRAND GUIDELINES

HOW TO APPLY

Correct use of colour is vital when reproducing the logo. The examples shown on this page demonstrate how careful control and use of the logo with different backgrounds must be adhered to at all times to ensure accurate and consistent representation of the brand.

Logo legibility is a priority in all cases; do not place the logo over a complex background or a similar colour that affects the readability of the logo.



Full colour version on white background



Full colour version on light colour background



Reverse black version on white background



Full colour version on clean photographic background



Reverse white version on MDEC red background



Full colour version on grey colour background



Reverse white version on black background



Full colour version on clean graphic background

MDEC BRAND GUIDELINES

INCORRECT USAGE

To maintain consistency throughout the application of our brand, it is essential that the logo is never altered in any way. Here are a few examples of what not to do. The same rules shown here, will apply to the alternative configurations of the brandwork. It is essential that the logo is always reproduced from the master artwork.



Never distort brand identity



Never reproduce the logo in a different colour



Do not flip the logo or any elements of the logo



Never reproduce the logo in outlines



Never reproduce the logo with drop shadow effect



Never reproduce the logo with white outline




Do not change opacity



Do not put it on a distracting background

APPEARING WITH OTHER BRANDS/ PARTNERS' LOGO

For consistent spacing between logos, the width and height of the letter 'C' from the MDEC logo is used as a guide.



BRAND COLOURS

These are the brand colours across all communications, from offline to online materials. The gradient colours shown may be used to complement the primary colours if necessary, but should never be used as a primary logo colour. No other variations of the colours are allowed to be used unless stated here.

The colours might appear differently depending on different printing effects and materials. The codes shown for CMYK and RGB are for reference only and should always be matched to their respective Pantones.

MDEC Black Pantone Coated: CMYK: RGB: #111820	7547 C 92 77 56 78 17 24 32	90%	80%	70%	60%	50%	40%	30%	20%	
MDEC RED Pantone Coated: CMYK: RGB: #E4002B	P 52-8C 0 100 81 0 228 0 43	90%	80%	70%	60%	50%	40%	30%		

BRAND TYPOGRAPHY

Primary Typeface

Montserrat is our main brand typeface for all printed design communication. It should be used as a display font in titles, headlines and highlights.

Header

Montserrat Bold

Subheader Montserrat Medium

Body copy Montserrat Regular

Montserrat

Aa BbCc Dd

Montserrat Regular

ABCDEFGHIJKLMNOPQRSTUVWXYZ abcdefghijklmnopqrstuvwxyz 0123456789

Montserrat Medium

ABCDEFGHIJKLMNOPQRSTUVWXYZ abcdefghijklmnopqrstuvwxyz 0123456789

Montserrat Bold

ABCDEFGHIJKLMNOPQRSTUVWXYZ abcdefghijklmnopqrstuvwxyz 0123456789

Montserrat Extra Bold

ABCDEFGHIJKLMNOPQRSTUVWXYZ abcdefghijklmnopqrstuvwxyz 0123456789

BRAND TYPOGRAPHY

Arial

Secondary Typeface

Arial is an acceptable substitute in situations where the Montserrat typeface cannot be used because of technical issues as on websites.

Header

Arial Bold

Subheader

Arial Regular

Body copy Arial Regular

Aa Bb Cc Dd

Arial Regular

ABCDEFGHIJKLMNOPQRSTUVWXYZ abcdefghijklmnopqrstuvwxyz 0123456789

Arial Italic

ABCDEFGHIJKLMNOPQRSTUVWXYZ abcdefghijklmnopqrstuvwxyz 0123456789

Arial Bold

ABCDEFGHIJKLMNOPQRSTUVWXYZ abcdefghijklmnopqrstuvwxyz 0123456789

Arial Bold Italic

ABCDEFGHIJKLMNOPQRSTUVWXYZ abcdefghijklmnopqrstuvwxyz 0123456789

Malaysia Digital Brand Guidelines

LOGO CLEAR SPACE AND MINIMUM SIZE

The clear space around the logo is an integral part of its design, and ensures the logo can be seen clearly, uncluttered by other logos, symbols, artwork, or text.

This is measured by the width of the 'M'. These clear margins denote the minimum clear space that should surround the logo and must be followed whenever possible.

Minimum size refers to the smallest logo size allowed. The minimum sizes for print and digital reproduction are shown on the right. Do not reproduce the brand signature any smaller than the sizes shown to maintain legibility.

Clear Space



X = Width of the 'M'

Minimum Size

25mm

Print



MALAYSIA DIGITAL

25mm



55 px


Digital



55 px

LOGO AND PROGRAMME NAME LOCKUP

The space between the Malaysia Digital lettermark and programme name should be determined by 1.5 X the height of the letter 'M' from the Malaysia Digital logo.




Font: NCS Radhiumz Alignment: Center

LOGO VARIATIONS

The colour configurations on the right are the variations in which the Malaysia Digital logo can appear in. However, the logo should always appear in full colour whenever possible as it presents the logo in its most accurate and intended form. This applies to online, on-screen, out-of-home, print, brochure and livery.

The black and white version of the logo should be considered as a 'limited use' option and should only applied when colour printing is unavailable or to ensure logo visibility.

Full Colour Version



MALAYSIA DIGITAL

HOW TO APPLY

Correct use of colour is vital when reproducing the logo. The examples shown on this page demonstrate how careful control and use of the logo with different backgrounds must be adhered to at all times to ensure accurate and consistent representation of the brand.

Logo legibility is a priority in all cases; do not place the logo over a complex background or a similar colour that affects the readability of the logo.



Full colour version on white background



Reverse white version on brand colour background



Reverse black version on white background



Full colour version on clean photographic background



Reverse white version on black background



Full colour version on light colour background



Full colour version on grey background



Full colour version on clean graphic background

INCORRECT USAGE

To maintain consistency throughout the application of our brand, it is essential that the logo is never altered in any way. Here are a few examples of what not to do. The same rules shown here, will apply to the alternative configurations of the brandwork. It is essential that the logo is always reproduced from the master artwork.



Never distort brand identity



Never reproduce the logo in a different colour



Do not flip the logo or any elements of the logo







Never reproduce the logo with drop shadow effect



Never reproduce the logo with white outline



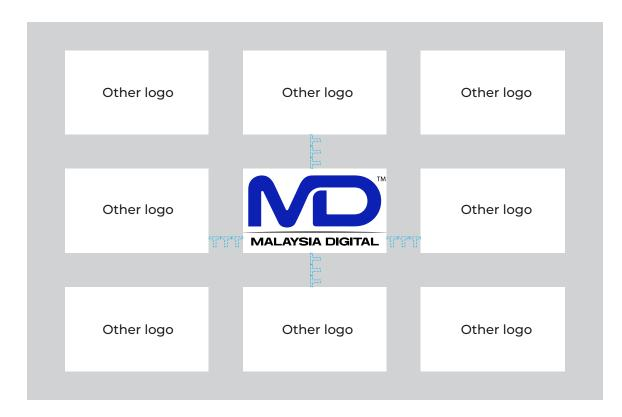
Do not change opacity



Do not put it on a distracting background

APPEARING WITH OTHER BRANDS/ PARTNERS' LOGO

For consistent spacing between logos, the width of 3 'T's from the Malaysia Digital logo is used as a guide.



BRAND COLOURS

These are the brand colours across all communications, from offline to online materials. The gradient colours shown may be used to complement the primary colours if necessary, but should never be used as a primary logo colour. No other variations of the colours are allowed to be used unless stated here.

The colours might appear differently depending on different printing effects and materials. The codes shown for CMYK and RGB are for reference only and should always be matched to their respective Pantones.

Malaysia Digital Blue Pantone Coated: Dark Blue C CMYK: 100 84 0 0 RGB: 12 32 179 #0C20B3	90%	80%	70%	60%	50%	40%	30%	20%	
Malaysia Digital Black Pantone Coated: 7547 C CMYK: 92 77 56 78 RGB: 17 24 32 #111820	90%	80%	70%	60%	50%	40%	30%	20%	

BRAND TYPOGRAPHY

Primary Typeface

Montserrat is our main brand typeface for all printed design communication. It should be used as a display font in titles, headlines and highlights.

Header

Montserrat Bold

Subheader Montserrat Medium

Body copy Montserrat Regular

Montserrat

Aa BbCc Dd

Montserrat Regular

ABCDEFGHIJKLMNOPQRSTUVWXYZ abcdefghijklmnopqrstuvwxyz 0123456789

Montserrat Medium

ABCDEFGHIJKLMNOPQRSTUVWXYZ abcdefghijklmnopqrstuvwxyz 0123456789

Montserrat Bold

ABCDEFGHIJKLMNOPQRSTUVWXYZ abcdefghijklmnopqrstuvwxyz 0123456789

Montserrat Extra Bold

ABCDEFGHIJKLMNOPQRSTUVWXYZ abcdefghijklmnopqrstuvwxyz 0123456789

BRAND TYPOGRAPHY

Secondary Typeface

Arial is an acceptable substitute in situations where the Montserrat typeface cannot be used because of technical issues as on websites.

Header

Arial Bold

Subheader

Arial Regular

Body copy Arial Regular

Aa Bb Cc Dd

Arial Regular

Arial

ABCDEFGHIJKLMNOPQRSTUVWXYZ abcdefghijklmnopqrstuvwxyz 0123456789

Arial Italic

ABCDEFGHIJKLMNOPQRSTUVWXYZ abcdefghijklmnopqrstuvwxyz 0123456789

Arial Bold

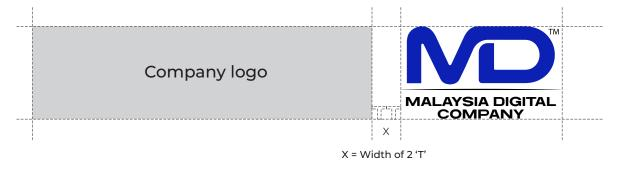
ABCDEFGHIJKLMNOPQRSTUVWXYZ abcdefghijklmnopqrstuvwxyz 0123456789

Arial Bold Italic

ABCDEFGHIJKLMNOPQRSTUVWXYZ abcdefghijklmnopqrstuvwxyz 0123456789

RECOMMENDED LOGO PLACEMENT FOR MALAYSIA DIGITAL COMPANY

The Malaysia Digital Company is a mark of credibility and commitment to digital transformation. As such, application of the logo should be clear, consistent and professional. This is a recommendation on how the Malaysia Digital Company brand can be incorporated in stationery items as well as signages in physical locations.





For brand guideline enquiries, kindly email to clic@mdec.com.my



www.mdec.my